# **MSVR Club Car Championships Brands Hatch GP** 08/09 May 2021 FINAL INSTRUCTIONS - Issue TWO

This meeting is organised by MotorSport Vision Racing, governed by the General Competition Rules of the MotorSport UK, incorporating the provisions of the International Sporting Code of the FIA, additional Supplementary Regulations and any written instructions the organisers issue for the event.

This event will be held under the following MotorSport UK Permit numbers:

Interclub: 120548

#### 2. OFFICIALS

MotorSport UK Steward - Brian Hopper

Event Stewards - Tony Johnstone, Graham Cotton

Senior Clerk of the Course – Simon Gnana-Pragasam
Clerk of the Course – Gary Tanner, Ian Denyer, Terry Scannell, Bernard Cottrell

Clerk of the Course – Gary Tainler, fail benyer Secretary of the Meeting – James Bolton King Chief Scrutineer – Nigel Thorne Chief Medical Officer – Sarj Sothisrihari Starter/Chief Flag Marshal – John Wells

Chief Pit Lane Marshal – Darryl Burgess Chief Paddock Marshal – Vince Markey Chief Timekeeper – Nick Palmer

Race Communications - Tony Almond

Commentators – Chris Dawes

Marshals/Event Officials - Members of the BMMC, BARC & BRSCC and other

MotorSport UK recognised Clubs

Ambulances – Advanced Medical Transport Services
Safety Car Driver – Stuart Brine
Safety Car Driver Observer - Peter Scillitoe
Recovery – Trackside Recovery
Rescue Units – MSVR, 750MC

Rescue Unit Chief - Andy Lyle Covid-19 Officer - Joe East

Paddock Management - Stephen Green

#### 3. VENUE ACCESS

It is important that you follow instructions from the paddock manager regarding parking within the paddock areas. Competitors must not park within the paddock until they have reported to the paddock manager and must follow all directions from him as an official of the meeting

# Access Times:

Outer Paddock – Thursday 6th May - 17:30 GP Paddock/Garages - Friday 7th May - 19:00

If testing, then please refer to your testing instructions.

Pit garages are reserved for Radical Challenge Championship & Radical SR1 Cup competitors in accordance with the garage allocation plan.

The paddock must be vacated by all competitors and teams by no later than 21:00 on Sunday 8<sup>th</sup> May.

# 4. COVID-19

Covid-19 Officer - Joe East - 07766 748898

The number above is to be used as a means of contact for anyone who is concerned with any aspects of Covid-19 guidelines not being followed at an event. It is also a method for people to contact MSVR if they develop Covid-19 symptoms whilst on site. If you develop symptoms then please contact the above phone number to let the Covid-19 officer know, and then leave the event without contacting anyone else.

# 5. SIGNING ON FOR COMPETITORS

All competitors will sign on using the below link. The only method to sign-on will be through this link and must be done in plenty of time before your first session on track to ensure that you aren't prevented from joining your relevant session:

# 08/09 May - Brands Hatch - Competitor Sign On

When signing on all drivers must provide, as required: a) Drivers and Entrants Motorsport UK Competition Licence. b) Drivers Medical Certificate (if not incorporated in the Licence). c) Valid Club Membership (where applicable). Any competitor holding a competition licence not issued by Motorsport UK MUST specify this on the entry form for the event. Further they can only participate with authorisation from their ASN (as required by the FIA International Sporting Code) and MUST present this written authorisation when signing on.

# 6. SIGNING ON FOR ALL SENIOR OFFICIALS

All officials will sign on using the below link:

08/09 May Brands Hatch - Official Sign On

# 7. NOTICE BOARD

The official notice board will be located on the dedicated event page, on the MSVR website: www.msvracing.com/cars

# 8. TIMING SCREEN

The Official Timing Screen will be the Starters timing screen in the Pit Lane



#### 9. SCRUTINEERING

Please ensure that you have completed, in its entirety, the self-declaration scrutineering form while signing on for the race meeting using the electronic

Visual scrutineering will be conducted just before noise testing at the entrance of the assembly area, and in the paddock road while waiting to avoid causing congestion. Scrutineers will have the power to perform random spot-checks on both cars and drivers' equipment throughout the event.

If you are unsure of your vehicle's ability to meet the required safety criteria set out in the Motorsport UK general regulations, then please find a Scrutineer and ask them to check this for you. Ensure that you maintain social distancing at all times and allow plenty of time before your first session on track.

Eligibility may be checked by a member of the Motorsport UK Technical Commission listed in the 2021 Motorsport UK Yearbook at Appendix 5d. These Technical Commissioners will be considered as Judges of Fact within the Regulations. The Championship/Series licensed Eligibility Scrutineers are also considered Judges of Fact and empowered to undertake any measurements or examinations of vehicles.

# 11. DRIVERS RACING FOR THE FIRST TIME AT BRANDS HATCH

Competitors must read an instruction sheet that can be sent out upon request.

#### 12. DRIVERS BRIEFINGS

All competitors will undertake their briefing using the below link. This can be completed no sooner than 48 hours before your event, but must be completed before going on track. The online briefing may be supplemented by written notes which will include any specific information for your series/championship.

#### 08/09 May Brands Hatch - Driver's Briefing

The organisers reserve the right to call extra briefings as appropriate. Completion of the drivers briefing is mandatory.

# 13. ENGINE / NOISE POLLUTION

Engines must not be run:

Before 0815 hours OR after 1830 hours on Saturday and before 0915 hours OR after 1830 hours on Sunday

All competing cars must comply with Motorsport UK or championship/series regulations.

# 14. PIT LANE

Please note the mandatory speed limit of 60 km/h and please keep the outer lane clear at all times. The Penalty Box is in the Pit Lane adjacent to Race Control.

Competitors must not exit the pit lane when the Red Light at the pit exit is illuminated

# 15. QUALIFYING

All cars will proceed to the GP Paddock Assembly Area 20 minutes prior to their session start. All cars will be noise tested before entering the assembly area.

From the assembly area cars will enter the pit lane on instruction from officials.

# 16. RACE START PROCEDURE

All cars will assemble in the GP Paddock Assembly Area then proceed directly to the grid. When all cars are in position the countdown will commence.

If the delay from the showing of the Green Flag to the start of the race takes more than three minutes, the organisers reserve the right to reduce the race distance

# Start Procedures

Rolling starts: Radical Challenge Championship, Radical SR1 Cup, MSVR All-Comers, CMMC Southern Saloons.

Standing starts: MSV SuperCup, Bernie's V8s, Monoposto Championship, TTRS & Prodution Golf & BMW Championship, Z Cars & New Generation PBMW & Production GTI Championships, Sports 2000

Sports 2000 - There will be a split grid with a 10 second delayed standing start for the Pinto grid starting behind the Duratec grid. The first part of the grid will start when the lights are start lights are extinguished. The second part of the grid will start when the union flag is dropped.

TTRS & Production Golf & BMW Championship - There will be a split grid with a 20 second delayed standing start for the Production Golf and BMW Championship starting behind the TTRS grid. The first part of the grid will start when the lights are start lights are extinguished. The second part of the grid will start when the union flag is dropped.

Z Cars & New Generation PBMW & Production GTI Championships - There will be a split grid with a 20 second delayed standing start for the Z Cars & New Production PBMW starting behind the Production GTI grid. The first part of the

# MSVR Club Car Championships Brands Hatch GP 08/09 May 2021 FINAL INSTRUCTIONS – Issue TWO

grid will start when the lights are start lights are extinguished. The second part of the grid will start when the union flag is dropped.

TTRS & Production Golf & BMW Championship will not have a green flag lap.

All other races will have a green flag lap.

#### 17. GRIDS

Grids will be in accordance with the track licence or Race Series Regulations.

#### 18. COUNTDOWNS

For all races, the countdown will start at the 1 minute signal unless Championship Regulations specify a different procedure.

#### 19. SAFETY CAR

The Clerk of the Course has the option to deploy a Safety Car for all qualifying and races. The Safety Car will join the circuit on drivers RIGHT between Turn 3 & Turn 4 and leave the circuit by entering the Pit Lane.

#### 20. LIVE SNATCH

Cars may be removed from the gravel traps under local Yellow Flags/Lights. Live Snatch won't be used for Sports 2000, Radical Challenge Championship, Radical SR1 Cup, MSVR All-Comers, Monoposto Championship.

# 21. END OF PRACTICE AND RACE PROCEDURE

After taking the Chequered Flag cars will turn right at Turn FOUR and enter the pit lane (see appendix 1).

All cars will go immediately Parc Fermé or to their garages/paddock awnings as directed by officials. Parc Fermé will be either in garages, in the GP paddock or the Outer Paddock as advised.

All competitors will remain under Parc Fermé conditions until advised by the Scrutineers

For races of time duration the Chequered Flag will be shown to the race leader the first time he passes the finish line after the time has elapsed unless specified otherwise in Championship Regulations.

#### 22. RED FLAGS

Any category generating a Red Flag may be placed at the end of the programme subject to time remaining available.

# 23. TRACK LIMITS

At this event infringements of 'track limits' as defined by MotorSport UK Regulation Q12.21.2 will be detected by an automatic system that will identify the offending car and produce a photograph of the infringement.

This photographic evidence will be considered as a fact and may be used by the Clerk of the Course for judicial procedures in accordance with Motorsport UK Regulations.

The above mechanism for such infringements does not preclude from marshals, officials and Judges of Fact from reporting infringements.

# 24. CONTROL FLAGS

Control flags (Black/White, Black/Orange etc) with car numbers may be shown from the control line on drivers right at the line.

The same information may also be shown from electronic panels displayed alongside the start lights in addition to or as an alternative to the flags on the line.

# 25. RESULTS

Results of Qualifying and Races can be found on the virtual notice board on the MSVR website (www.msvracing.co.uk) where they will be available once any outstanding judicial matters have been resolved

# 26. JUDGES OF FACT

Judges may be appointed in accordance with Motorsport UK Q3.1. Timekeepers: To declare the individual lap times and the order in which the cars cross the timing line throughout the competition.

Scrutineers: In addition to the Championship/Series Eligibility Scrutineers, eligibility may be checked by a member of the Motorsport UK Technical Commission, as listed in the Motorsport UK Officials' Yearbook Appendix 5(d).

# 27. TIMING

All competitors are required to use a AMB TranX 260, AMB MYLAPS X2 or MYLAPS TR2 Racing transponder. This can be either direct or battery powered. Transponders can be purchased from TSL at www.tsl-timing.com in advance of the meeting.

You will no longer be able to hire a transponder on the day of the event, so please arrange for this with TSL in advance, leaving plenty of time before your event. This can be done by using the link below:

Transponder Hire - click here

Competitors must supply the transponder number in advance of the event to their respective Race Series Coordinator or to MSVR.

# 28. JUDICIAL PROCEDURES

The judicial procedures will remain unaltered during the Covid-19 pandemic, with the exception that all paperwork will be handled electronically.

All paperwork must be lodged with the Secretary of the meeting who will then process this as appropriate. If there is a need for a face-to-face interview, a face covering may be required.



There is no change to the time limits related to judicial procedures that can be found in the Motorsport UK Yearbook.

Due to the restrictions of COVID-19 judicial forms will no longer be signed and paper copies will not be distributed and will instead be sent electronically (email, WhatsApp etc) to the recipient. For judicial and appeals purposes the time of issue will be deemed to be the time the decision was sent, unless the recipient is informed verbally, when the time commences at the time notified verbally as stated on the relevant Clerk of the Course decision sheet.

All decisions will be posted on the virtual noticeboard, which can be found on the dedicated event area of MSVR website (www.msvracing.com/cars)

#### 29. MISCELLANEOUS

MSVR shall not be liable in the event of damage caused to vehicles being recovered from the track.

Any cables laid across the paddock MUST be covered with a proprietary cable cover. Tail lifts must NOT be left unattended in the 'mid' position. It is strongly recommended that extended tail lifts are fitted with warning lights.

#### **30. SPECIAL CIRCUIT NOTICES**

Please refer to Appendix A in the Supplementary Regulations for this race meeting. If you have any questions regarding these, please get in touch with a member of the MSVR team who will be happy to help you. Food Outlets:

Kentagon - Open from 07:00 - 11:30 (Breakfast) 12:00 - 15:00 (Lunch) GPT - Open from 07:00 - 17:00 (Breakfast, Lunch, light snacks & drinks)

Venue showers - These will be open between the following times: 06:00-10:00 16:00-20:00

The pedestrian tunnel linking Colin Chapman Way with the GP Paddock will be closed at this event.

Please be aware that this event will not be open to members of the public.

Please be advised that you will need to show your Competitor/Marshal/Official e-ticket to be able to gain entry to the paddock area

We wish you a safe and successful meeting.

Simon Gnana-Pragasam Senior Clerk of the Course

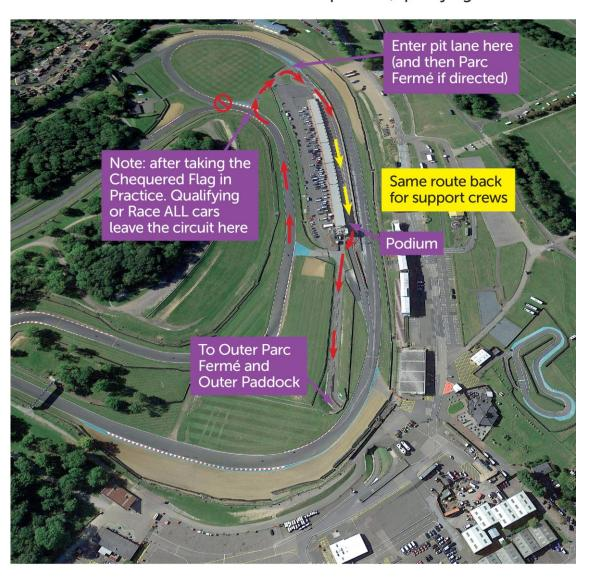
James Bolton King Secretary of the Meeting MSVR Club Car Championships Brands Hatch GP 08/09 May 2021 FINAL INSTRUCTIONS – Issue TWO



Appendix 1.



# Proceedure AFTER each practice, qualifying or race



WWW.MSVRACING.CO.UK









MSVR Club Car Championships **Brands Hatch GP** 08/09 May 2021 Issue TWO

Saturday												
Championship	Session	Event	Mins	Down Time	Start	Finish	sign on	where	scrutineering	where	briefing	where
MSV SuperCup	1	Qualifying	00:25	00:10	09:00	09:25	Pre-Event	Online	Pre-Event	Online	Pre-Event	Online
Radical Challenge Championship	2	Qualifying	00:20	00:10	09:35	09:55	Pre-Event	Online	Pre-Event	Online	Pre-Event	Online
Sports 2000 Championship	3	Qualifying	00:20	00:10	10:05	10:25	Pre-Event	Online	Pre-Event	Online	Pre-Event	Online
TTRS & Production Golf & BMW Championship	4	Qualifying	00:15	00:10	10:35	10:50	Pre-Event	Online	Pre-Event	Online	Pre-Event	Online
Radical SR1 Cup	6	Qualifying	00:20	00:10	11:00	11:20	Pre-Event	Online	Pre-Event	Online	Pre-Event	Online
Monoposto Championship	5	Qualifying	00:15	00:10	11:30	11:45	Pre-Event	Online	Pre-Event	Online	Pre-Event	Online
CMMC Southern Saloon Car Series	7	Qualifying	00:20	00:10	11:55	12:15	Pre-Event	Online	Pre-Event	Online	Pre-Event	Online
Radical Challenge Championship	8	Race 1	00:25	00:15	12:25	12:50					,	
Sports 2000 Championship	9	Race 2	00:25		13:05	13:30						
Lunch			00:45		13:30	14:15						
Radical SR1 Cup	10	Race 3	00:20	00:15	14:15	14:35						
TTRS & Production Golf & BMW Championship	11	Race 4	00:20	00:15	14:50	15:10						
Radical Challenge Championship	12	Race 5	00:25	00:15	15:25	15:50						
MSV SuperCup	13	Race 6	00:45	00:15	16:05	16:50						
Radical SR1 Cup	15	Race 8	00:20	00:15	17:05	17:25						
Monoposto Championship	14	Race 7	00:15	00:15	17:40	17:55						
TTRS & Production Golf & BMW Championship	16	Race 9	00:15		18:10	18:25						
Garages - Radical Challenge Championship & Radical SR1 Cup												

ALL TIMES ARE PROVISIONAL & MAY BE CHANGED WITHOUT NOTICE. IT IS THE COMPETITORS RESPONSIBILITY TO WATCH THE PROGRESS OF THE MEETING & TO BE IN THE ASSEMBLY AREA NO LATER THAN 20 MINUTES PRIOR TO THE START OF THE QUALIFYING OR RACE. FAILURE TO COMPLY MAY RESULT IN SPACE BEING GIVEN TO RESERVES. IN IDEAL CONDITIONS THE QUALIFYING OR RACING PROGRAMME MAY BE BROUGHT FORWARD BY UP TO 20 MINUTES.









MSVR Club Car Championships Brands Hatch GP 08/09 May 2021 Issue TWO

Sunday												
Championship	Session	Event	Mins	Down Time	Start	Finish	sign on	where	scrutineering	where	briefing	where
MSVR All-Comers	17	Qualifying	00:15	00:10	10:00	10:15	Pre-Event	Online	Pre-Event	Online	Pre-Event	Online
Z Cars & New Generation PBMW & Production GTI Championships	18	Qualifying	00:15	00:10	10:25	10:40	Pre-Event	Online	Pre-Event	Online	Pre-Event	Online
Monoposto Championship	19	Qualifying	00:15	00:10	10:50	11:05						
Bernie's Sports Racing & V8s / CALM All Porsche Trophy	20	Qualifying	00:20	00:10	11:15	11:35	Pre-Event	Online	Pre-Event	Online	Pre-Event	Online
Radical Challenge Championship	21	Qualifying	00:15	00:10	11:45	12:00						
CMMC Southern Saloon Car Series	22	Race 10	00:15	00:15	12:10	12:25						
MSVR All-Comers	23	Race 11	00:15	00:15	12:40	12:55						
Sports 2000 Championship	24	Race 12	00:25	00:15	13:10	13:35						
Z Cars & New Generation PBMW & Production GTI Championships	25	Race 13	00:20		13:50	14:10						
Lunch			00:35		14:10	14:45						
Radical Challenge Championship	26	Race 14	00:45	00:15	14:45	15:30						
Monoposto Championship	27	Race 15	00:15	00:15	15:45	16:00						
CMMC Southern Saloon Car Series	28	Race 16	00:15	00:15	16:15	16:30						
Bernie's Sports Racing & V8s / CALM All Porsche Trophy	29	Race 17	00:40	00:15	16:45	17:25						
Z Cars & New Generation PBMW Championship & Production GTI	30	Race 18	00:15	00:15	17:40	17:55						
MSVR All-Comers	31	Race 19	00:15		18:10	18:25						

Garages - Radical Challenge Championship & Radical SR1 Cup

ALL TIMES ARE PROVISIONAL & MAY BE CHANGED WITHOUT NOTICE. IT IS THE COMPETITORS RESPONSIBILITY TO WATCH THE PROGRESS OF THE MEETING & TO BE IN THE ASSEMBLY AREA NO LATER THAN 20 MINUTES PRIOR TO THE START OF THE QUALIFYING OR RACE. FAILURE TO COMPLY MAY RESULT IN SPACE BEING GIVEN TO RESERVES. IN IDEAL CONDITIONS THE QUALIFYING OR RACING PROGRAMME MAY BE BROUGHT FORWARD BY UP TO 20 MINUTES.

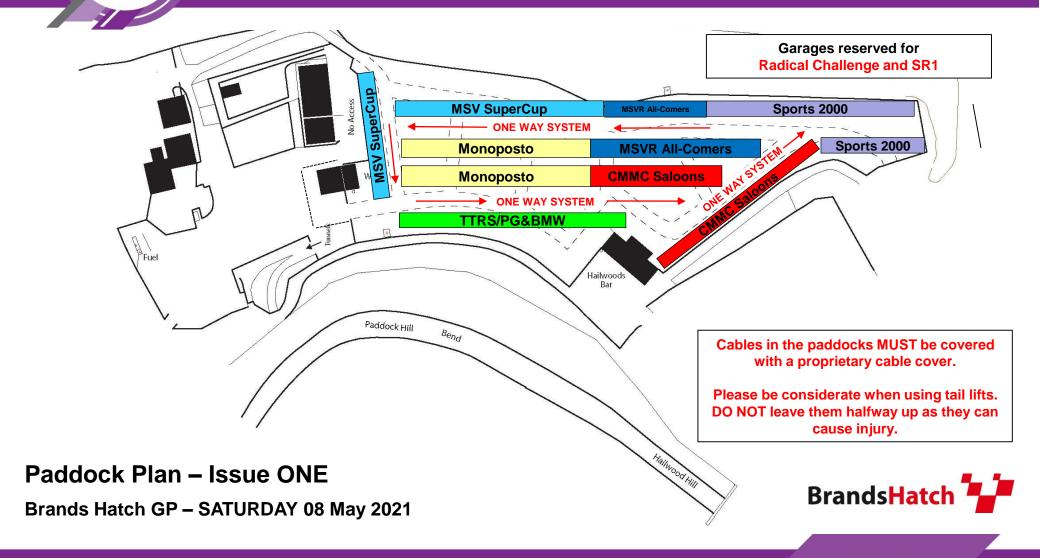








# **PADDOCK PLAN**



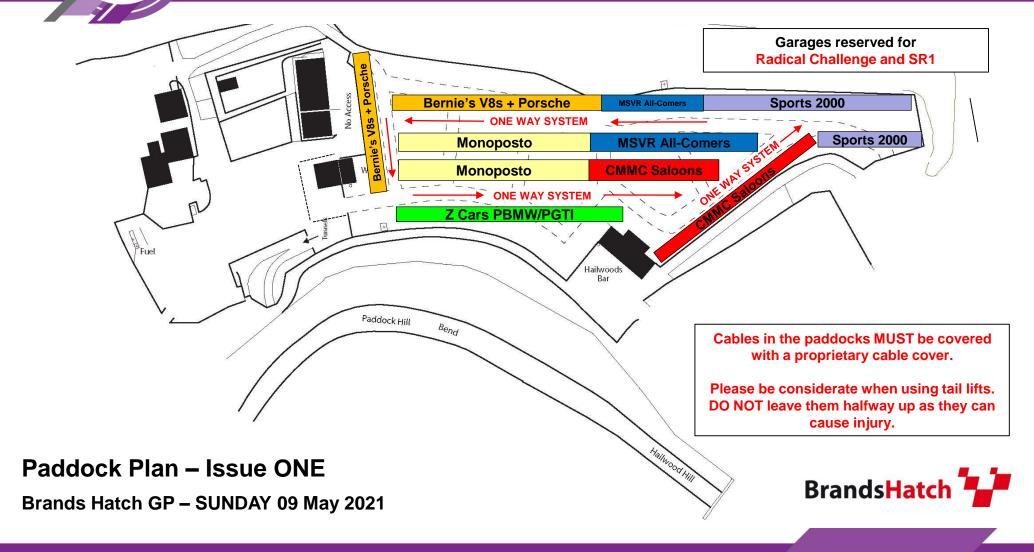








# **PADDOCK PLAN**











MotorSport Vision Racing Race Meeting - Supplementary Regulations - Issue ONE

1. MotorSport Vision Racing will organise a race meeting at Brands Hatch GP Circuit on 08/09 May 2021.

Circuit length 2.433 miles/ 3.916 km, direction clockwise. FIA Grade: TWO

Races will be organised for the Races/Series/Championships listed below under the following Motorsport UK Permit Numbers:

Interclub:

The Meeting will be under the General Regulations of Motorsport UK (incorporating the provisions of the International Sporting Code of the FIA), these Supplementary Regulations, the Series/Championship Regulations of the Series/Championships (if applicable) in the list below and any written instructions issued for the event by the organisers. All timings will be confirmed in Final Instructions.

#### 2. ELIGIBLE CARS AND COMPETITORS AND ENTRIES

Race Title	Max No of Starters	Competitors Licence Status	Permit
Monoposto Championship	38	Club	Interclub
TTRS & Production Golf & BMW Championship	46	Club	Interclub
Sports 2000	38	Club	Interclub
CMMC Southern Saloon Car Series	46	Club	Interclub
Radical Challenge Championship	38	Club	Interclub
Radical SR1 Cup	38	Club	Interclub
MSVT SuperCup	46	Club	Interclub
MSVR All-Comers	38	Club	Interclub
Bernie's V8s	38	Club	Interclub
Z Cars & New Generation PBMW Championship	46	Club	Interclub

- 3. ELIGIBLE VEHICLES All vehicles must comply with Series/Championship Technical Regulations where appropriate.
- 4. JUDGES The Judges of Fact will be published in an official bulletin in accordance with G10.2.
- 5. ENTRIES Entries open on publication of these Regulations and close on Wednesday 05th May 2021. Entry fees and other detail are on the entry form.

Entry fees and passes issued will be in accordance with individual Series/Championship Regulations, where applicable or according to the entry forms. All personnel and vehicle passes will identify the team to which they are issued, and are issued on the condition that they are strictly not for resale. All passes remain the property of MSV/MSVR as applicable. Failure to comply with the above will be considered a breach of these Regulations and the conditions of admission of the landowner. Only vehicles with the relevant passes will be admitted to the paddock. No private cars will be allowed in the Paddock unless specifically authorised.

Entrants or their accredited representatives will be responsible for all persons concerned with their entry complying with these Regulations.

In addition to MOTORSPORT UK regulation D16, the Organisers reserve the right to refuse an entry at their discretion.

The number of starters permitted to start each race will be in accordance with the track licence.

MSVR reserve the right to cancel or amalgamate races if entries fall below 12.

MSVR reserve the right to accept entries from competitors holding a valid licence issued by any ASN.

**ENTRY FEES** - Any entry not accompanied by the correct entry fee is not a valid entry. Full refunds will be given for any cancellations received before midday on the Tuesday prior to a meeting. No refunds will be given for any cancellations received after this deadline, even if you have an accident in testing in the days leading up to the event.

Refunds - Unless otherwise stated in Series/Championship Regulations entry fees may be refunded to competitors who notify the organisers, in writing, before noon on the Tuesday prior to the event and return all paperwork and tickets to the Entry Secretary. A stamped addressed envelope must accompany returned paperwork and passes. Surplus entries practising in a single class race and failing to qualify - No refund. Nominated reserves who do not get a race will be considered for a refund and the amount will depend on the circumstances. NO REFUND will be payable after noon on the Tuesday prior to the meeting.

Competitors must be members of MSVR. Membership of MSVR is free of charge upon receipt of a valid race entry.

- SIGNING ON Signing on for all races will take place at the location specified in Final Instructions.
- 7. DRIVER CHANGES Any application for change of driver or vehicle must be made in writing to the Secretary of the Meeting, in accordance with MOTORSPORT UK section D 25.1.12.
- **8. SCRUTINEERING** All vehicles must comply with Series/Championship Technical Regulations and the appropriate MOTORSPORT UK and Supplementary Regulations.

All competitors must present their cars for scrutineering at the place and times indicated in the Final Instructions. All cars must be available for inspection in a race ready state. No car may practice or race unless approved by the Scrutineers. Drivers must present racewear for inspection at this time. Entrants and Drivers must be present at scrutineering and sign the necessary indemnities at documentation.

Drivers must wear crash helmets and clothing as specified by FIA/MOTORSPORT UK Regulations during all practice sessions and races. These items must be available for scrutineering with the car.

Race numbers on cars must comply with MOTORSPORT UK J 4.

- 9. TIMING All competitors are required to use an AMB TranX 260 or MYLAPS X2 transponder which can be either direct powered or battery.
- 10. QUALIFICATION AND STARTS All drivers should complete a minimum of 3 laps and record a time in the appropriate session in accordance with the appropriate Series/Championship and Supplementary Regulations to qualify. Grid positions will be set in accordance with Q 12.9, except where amended by Series/Championship Regulations.



The Stewards of the Meeting may permit drivers of cars to start who have not reached the qualification minima providing they do not eliminate drivers who have qualified

Grid formations and start procedures will be in accordance with the relevant Series/Championship and/or Supplementary Regulations. Judges of Fact will be appointed to

Pits assistance and refuelling will be in accordance with Series/Championship and/or Supplementary Regulations. Unless otherwise advise in Final Instructions or by Bulletin the mandatory speed limit of 60 kph will apply in the Pit Lane for all practice sessions and races.

The organisers will issue with the Final Instructions, specific Pit and Paddock Instructions and Fuel and Fire Regulations which will have the same force as these Regulations. Entrants must supply at least one fire extinguisher per car for their Paddock area.

- PENALTIES The Clerk of the Course may impose a Stop & Go or Drive Through penalty in accordance with MOTORSPORT UK regulation Q 12.26. 11.
- 12. AWARDS - Prizes and awards will be in accordance with individual arrangements and Series/Championship Regulations.
- FINISH The end of the practice or race signal will be given at the finish line when the leading car completes the scheduled race distance or duration or any 13 amended race distance or session

After taking the chequered flag at the end of the practice sessions and races, competitors must exit the circuit in accordance with instructions which will be issued with the

- PARC FERMÉ In addition to any Parc Fermé required for this Series/Championship by MOTORSPORT UK regulations, the Organisers may at their discretion specify as many Parc Fermé as may be deemed necessary for the proper conduct of the event.
- RESULTS Provisional results will be published, in accordance with regulations, as soon as possible after each race or at the end of the meeting and will be available from Race Administration. Provisional results will be published on the Official Notice Board
- COMPETITORS INSTRUCTIONS Any additional instructions published will be deemed to have the same power as these Regulations. Such additional instructions will be issued to competitors as official bulletins and displayed on the Official Notice Board.

Failure to attend the mandatory briefings for specific races may result in penalties in accordance with the appropriate Series/Championship and/or Supplementary

The procedure for protests and appeals is in accordance with the 2021 MOTORSPORT UK Year Book Appendix C.

- TV / FILMING / VIDEO Should Filming of the event be advised in the Final Instructions then H 27 will apply. Video equipment must not be fitted to any vehicle without express permission from the circuit. Any driver/team transgressing this regulation may be penalised. Once permission has been obtained (if applicable) video equipment must be fitted to the vehicle prior to scrutiny and the scrutineer must be advised.
- SAFEGUARDING OFFICER The safeguarding officer for MSVR is Mr James Bolton King James.King@msv.com. 18.
- 19. COMMERCIAL VEHICLES - These Supplementary Regulations permit the use of commercial vehicles at this race meeting, in accordance with J.5.20.6.
- CHAMPIONSHIP POINTS Unless specified differently in Championship regulations, if a race is stopped and cannot be resumed, no points will be awarded if the leader has completed less than 2 laps, half points will be awarded if the leader has completed more than 2 laps but less than 75% of the original race distance, and full points will be awarded if the leader has completed more than 75% of the original race distance

In accordance with MSA General Regulation Q12.28.6 any race that has been run, in its entirety, under Safety Car conditions shall be declared null and void.

#### IMPORTANT NOTICES TO ALL COMPETITORS 21.

- Although at present starting positions are intended to be based upon the times set in the scheduled qualifying periods, the Organisers reserve the right to use GR a) provisions Q 12.9 to form grids if practice periods are disrupted by adverse weather conditions. In such circumstances re-arrangements will be notified to competitors by way of bulletins/PA announcements issued by the Clerk of the Course.
- False starts will be penalised in accordance with Q 12.14. b)
- The below provisions, a) & b), will apply unless specific Championship or Series regulations specify otherwise: c)
  - In line with Q12.27. The Clerk of the Course reserves the right to delete any lap time set in qualifying on a lap when track limits are reported to have been exceeded.
  - Any drivers unable to start the Green Flag/Pace lap or start are required to indicate their situation as per Motorsport UK Yearbook Regulation Q12.13.2 and any drivers unable to maintain grid positions on the Green Flag Lap to the extent that ALL other cars are ahead of them, may complete the Green Flag lap but MUST remain at the rear of the last row of the grid but ahead of any cars to be started with a time delay.
- All vehicles must be fitted with suitable towing eyes or in the case of single seaters, a clearly marked alternative to fit this purpose. This will be checked at Scrutineering. d)
- e) All competitors are reminded that except while on the course, no Competition Vehicle may be driven at a speed exceeding 10mph without the specific approval of the Clerk of the Course. Vehicles must not be test-run on any of the circuit roadways.
- Pit Lane competitors must not exit the pit lane when the Red Light at the pit exit is illuminated.
- MSV/MSVR shall not be liable in the event of damage caused to vehicles being recovered from the track or other areas in the venue. q)
- No child or young person below the age at which a driving licence may legally be issued, may ride a motor-cycle of any type within the circuit grounds or the paddock h) at any time.
- i) No pegs or stakes may be put into the Paddock Tarmac or concrete surface. No painting or decaling of Pit Garage floors, walls or doors may be undertaken without the prior permission of the Circuit Management.
- The Organisers may lead cars to the grid, from the Assembly Area, behind a Safety/Course Car to get grids formed up while the circuit may be partially blocked. In such circumstances competitors must be aware of and safely negotiate any partial blockage of the track. j)
- Should any race generate more than one red flag the organisers reserve the right to reschedule it to the end of the programme time permitting. k)
- All hospitality must be approved in writing in advance by MSV
- Any hospitality set-up that includes food for more than 50 people may be subject to a charge. m)
- A fine may be applied to any competitor that fails to clear the nominated areas in the times allotted. n)
- o) Please see Appendix A for Health & Safety information and other circuit notices.
- p)
- MSVR shall not be liable in the event of damage caused to vehicles being recovered from the track.

  In cases where variations permitted by MOTORSPORT UK are provided for in specific Championship Sporting & Technical regulations these SR's respect and allow q) those variations.
- r) The paddocks must be vacated by 21:00 hours on 09.05.21.
- 22. OFFICIALS OF THE MEETING



Officials of the meeting will be listed in Final Instructions

#### Supplementary Regulations - Appendix A

#### **Notice to Competitors**

It is forbidden to hammer pegs or stakes into any tarmac surface or deposit fuel, oil or chemical substances onto any tarmac surface in the paddock area. Any person damaging the surface may be excluded from the Event and the Competitor shall be subject to pay immediately liquidated damages of £1000.

No markings are to be made on the Circuit or paddock surfaces, the pit lane and pit garage floors.

Roadways and the firelanes in the paddock area are kept clear at all times. Any vehicle parked in these areas to be towed away.

All waste oil must be placed in the containers provided and all used tyres and fuel containers must be removed from the site for safe and legal disposal.

Competitors must not wash vehicles so as to cause an undue nuisance or partial flooding of the Venue or any part thereof.

If oil or any other substance likely to cause danger to others or to the track surface is being dropped from any vehicle the competitor must ensure that the vehicle is stopped immediately.

MSV may seek damages from the competitor in the event of an excessive cleaning-up operation caused through bad preparation or negligence.

All vehicles taking part in the Event must comply with the current noise limits imposed by the relevant Governing Body, as measured in accordance with the procedures contained in the Regulations.

#### 1. Storage and Use of Petroleum Spirit

- 1.1 A maximum of 25 litres of fuel can be stored inside each garage, at any one
- 1.2 All petroleum spirit must be stored in appropriate fuel containers complying with all relevant safety standards, away from any source of ignition.
- 1.3 All containers must be indelibly marked; "Petrol Highly Flammable.
- 1.4 All empty containers must be removed from the venue after the event.
- 1.5 Generators should be powered by diesel and used in the open air.
- 1.6 Appropriate fire extinguishers must be readily accessible near any fuel store or refuelling activity.
- 1.7 Personnel must be trained and wear appropriate fire retardant personal protective equipment (PPE), before using petrol; especially when refuelling. 1.8 Vehicle refuelling is to take place in the open air where possible. If refuelling inside the garages all users must adhere to the 'Refuelling Hazard'
- signage displayed, as reproduced below; 1.8.1 Petroleum spirit Highly flammable
- 1.8.2 No smoking and remove all ignition sources
- 1.8.3 Switch off engine
- 1.8.4 Open all doors and shutters Good ventilation required
- 1.8.5 Check location of your nearest fire extinguisher
  1.8.6 Maximum 25 litres of fuel stored in this garage
- 1.9 A no smoking ban and no ignition sources in the vicinity must be enforced by the person in charge of the refuelling process.
- 1.10 A vehicle must be cooled before refuelling.
- 1.11 Drivers and passengers must be outside a vehicle during refuelling and it's recommended all personnel stand a minimum 3m away.
- 1.12 When refuelling is in process a second person must be nearby, ready with a fire extinguisher.
- 1.13 Your attention is drawn to The Petroleum (Consolidation) Act 1928, The Petroleum (Consolidation) Regulations 2014, the Petroleum Spirit (Motor Vehicles) Regulations 1929, The Control of Substances Hazardous to Health Regulations 2002 (and amendments) and The Regulatory Reform (Fire Safety) Order 2005, must be complied with.
- 1.14 Participants are reminded that fuel is available for sale at the Venue. As such it is unnecessary for Participants to carry large quantities of fuel.

# 2. Hazardous Substances

- 2.1 Some vehicle parts, for example brake and clutch linings may contain asbestos. Participants are encouraged to use non-asbestos substitutes wherever possible. Where asbestos is used, every effort should be used to prevent asbestos dust getting into the air.
- 2.2 Some mineral oils may cause skin cancer. Prolonged contact should therefore be avoided wherever possible. Where contact does occur any contamination should be washed off immediately. The wearing of contaminated clothing (including overalls) should also be avoided.
- 2.3 Various other substances may cause disease or ill health even after very short exposures. Manufacturers guidance must always be followed. Manufacturers and suppliers of such substances are obliged to provide customers with information about the possible harmful effects of their products upon request (Safety Data Sheets).
- 2.4 Personnel must be suitably trained and wear appropriate personal protective equipment (PPE), before using any COSHH substances. 2.5 The requirements of the Control of Substances Hazardous to Health Regulations 2002 (COSHH) (as amended) must be complied with.

# 3. Electrical Safety

- 3.1 All portable electrical equipment must be maintained in a safe condition and hold a valid Portable Appliance Test (PAT) Certificate.
- 3.2 Cables should be flexible (not of semi rigid type used for household wiring) and covered by matting when crossing walkways or fire lanes. Neoprene covered cable will resist damage by oil.
- 3.3 All electrical equipment to be used externally should be weatherproof.
- $3.4\ \textsc{Only}$  British Standard UK plugs or adaptors permitted in site sockets, no overloading of circuits, particularly in the pit garages.
- 3.5 Hand tools should preferably be of the "double insulated" or "all insulated" type, as these provide valuable protection against electric shock.
- 3.6 Electrical equipment and hand tools should not be used in areas where flammable vapours may be present, for example where fuel is being stored or refuelling is taking place.
- 3.7 The Electricity at Work Regulations 1989 must be complied with, or any deviations documented.

#### 4. Fire Precautions

- 4.1 Smoking is prohibited in all enclosed areas, including without limitation in the pit garages and in the pit lane. Smoking is also prohibited in all MSV
- 4.2 All potential sources of ignition should be kept away from petroleum spirit and vapours. Clear no smoking signage displayed where possible.
- 4.3 Barbecues and cooking equipment are prohibited in pit areas, including garages.
- 4.4 Fire extinguishers must be annually serviced or inspected, with the date displayed on the bottle, for checking.
- 4.5 Temporary structures to have; an adequate gap separating them from other structures, recommend minimum 3 meters; clearly displayed fire extinguishers next to each fire exit door and clearly visible fire exit signage above each fire door
- 4.6 Fire lanes, roadways and hatch markings to be kept clear at all times.
- 4.7 Ensure safe access and egress is available in and around team areas, this includes the provision of adequate lighting levels for evacuation purposes.
- 4.8 Catering outlets should hold a minimum of one fire blanket and an additional appropriate fire extinguisher.
- 4.9 Fire extinguishers should not be removed from any fire points unless they are to be used on a fire.
- 4.10 All fires must be reported immediately to an official, marshal or other member of staff, even if extinguished.
- 4.11 Personnel must be trained in the correct use of fire extinguishers.
- 4.12 MSV permission is required before hot works commence on site.
- 4.13 All fire notices and orders to evacuate must be complied with.
- 4.14 The requirements of the Regulatory Reform (Fire Safety) Order 2005 must be complied with.

# 5. Working at Height

- 5.1 Personnel are encouraged to work at ground level where at all possible.
- 5.2 Personnel working at height must be protected from falling eg. trained using harnesses and ropes, or handrails.
- 5.3 All working at height must be well planned and supervised with safe systems of work followed
- 5.4 Reassess working at height safe working practices during adverse weather conditions.
- 5.5 No one should work underneath those working at height.
- 5.6 Appropriate non-slip footwear and personal protective equipment to be
- 5.7 No one is permitted to spectate from a truck roof, tail lift, generator, waste bin, or other infrastructure on site.
- 5.8 Manufacturer's guidance to be followed when using ladders, step ladders and all working at height equipment.
- 5.9 Domestic ladders or step ladders must not be used on site, only commercial ladders and step ladders.
- 5.10 All ladders, step ladders and any equipment must be checked for damage and removed from use where faulty.
- 5.11 The Working at Heights Regulations 2005 must be adhered to.

# 6. Vehicle Safety

- 6.1 A maximum 10 mph speed limit is in force on site for all vehicles, including bicycles, where permitted.
- 6.2 Public (and children) are permitted in working paddock areas, therefore drivers/riders must take extra care in these tight localised areas.
- 6.3 Venue signage must be adhered to.
- 6.4 All vehicles ridden or driven on site must be road worthy and covered by a valid third-party insurance (including when riding all mopeds, scooters and quad-bikes).
- 6.5 All personnel using vehicles on site must hold the relevant current UK driving license (or equivalent).
- 6.6 Helmets must be worn by those riding scooters and mopeds outside the paddock and pits. It is MSVs recommendation that helmets are worn at all times riding around site.
- 6.7 All vehicles must at all times, keep to the marked roads when moving around the Venue.

- 6.8 Tail lifts must never be left in the middle position; they must either be fully lowered or closed after loading/unloading.
- 6.9 Children are not permitted to ride scooters at any time, or be carried as passengers.
- 6.10 Mobile phones must not be used whilst riding or driving.
- 6.11 Keys must be removed from the ignition of all vehicles when parked or not in use.
- 6.12 Riders or passengers on scooters or motorbikes must not carry unsecured loads.
- 6.13 Hover-boards, electric balance boards or equivalent (non road legal) electric scooters are prohibited from site (disabled blue badge holders may be permitted to ride electric vehicles to aid access, with MSV permission.
- 6.14 Vehicles must be driven or ridden as per manufacturers instructions and with the set amount of passengers. (Eg. A 2 seat buggy must not carry more than 1 passenger with the driver no standing on the back).
- 6.15 Breaches to this guidance may result in vehicle keys being taken and vehicles confiscated until teams leave site.

#### 7. Compressed Gas Equipment

- 7.1 Explosions from over inflation of tyres can cause injury. Tyres should therefore not be inflated to pressures above the manufacturers' recommendations.
- 7.2 All airlines should be in good condition, well maintained and be inspected regularly.
- 7.3 Always stand clear when inflating tyres and wear protective eye wear.
- 7.4 Compressed gas equipment to be used by well trained personnel only, no under 16 year olds. Any form of horseplay involving compressed air or gas is prohibited.
- 7.5 Compressed gas cylinders should be stored safely, in a well ventilated, upright positions, in accordance with the relevant working practices and legislation.
- 7.6 The requirements of the Pressure Systems Safety Regulations 2000 must be complied with on site.

#### 8. Jacks and Axle Stands

- 8.1 Vehicles should only be raised and lifted on jacks and supported by axle stands which are in good condition, well maintained and rated to lift the vehicle weight safely.
- 8.2 Jack vehicles only on level undamaged ground.
- 8.3 Use the hand brake and chocks to stop the vehicle moving.
- 8.4 Vehicle engines should not be run whilst the weight of the vehicle is supported.
- 8.5 Follow manufacturer's guidance for using and maintaining equipment. Thorough examinations and testing is required every 6 months, with regular inspections and checks when used.
- 8.6 Lifting Operations and Equipment Regulations 1998 (LOLER), and Provision and Use of Work Equipment Regulations 1998 (PUWER), must be adhered to.

#### 9. General Working Practices

- 9.1 All working areas should be kept clean and tidy and any waste should be removed regularly and placed in the containers provided.
- 9.2 All spillages should be cleaned up immediately.
- 9.3 All trailing cables, wires and hoses should not be allowed to create a trip hazard - use cable matting, or tape down safely, burying of cables is not permitted.
- 9.4 Whenever vehicle engines are being run, adequate ventilation must be ensured.
- 9.5 Pathways and roads should not be obstructed by storage boxes, vehicles or kit.
- 9.6 All site safety notices must be complied with.
- 9.7 Any person carrying out any work must ensure that they adopt safe working practices at all times, and comply with any relevant statutory provision and/or published guidance.
- 9.8 Personnel under the age of 16 are not allowed in the pits area or pit lane.
  9.9 Drones are prohibited from site (unless flown by a professional operator with CAA permission, insurance and pre-authorisation paperwork signed by the Circuit Manager).

# 10. Noise

- 10.1 Exposure to excessive noise may result in hearing loss or other complaints. These may be short term, or, after repeated exposure, permanent. 10.2 All personnel should avoid being exposed to excessive noise, and where this is unavoidable, they should wear earplugs or defenders to the appropriate British Standards.
- 10.3 It is recommended ear protection is worn when working in pits lanes and in pit garages, where particularly high levels of noise are recorded.
  10.4 Where any person is at work the requirements of the Noise at Work Regulations 2005, must be complied with.

# 11. Manual Handling of Loads

- 11.1 Lifting, carrying and propelling loads by bodily force can be a major cause of injuries. Personnel are required to train their staff in safe manual handling techniques.
- 11.2 All manual handling lifting should be well planned and safe, with the weight of loads being lifted known.

11.3 Where any person is at work the requirements of the Manual Handling Operations Regulations 1992 must be complied with.

#### 12. Waste

- 12.1 All waste oil must be placed in the containers marked "waste oil."
  12.2 Waste tyres and empty petrol/oil containers should not be left at the
- 12.3 Personnel are urged to take any other form of waste with them when they leave the Venue, or to place it in the refuse containers provided.
- 12.4 Your attention is drawn to the requirements of the Environmental Protection Act 1990.

#### 13. First Aid

- 13.1 Any person sustaining an injury or feeling unwell should seek treatment from the onsite emergency services.
- 13.2 To call the first aid or emergency services contact any official or member of the venue management.

#### 14. Public Safety

- 14.1 Personnel should be aware that the Paddock may be open to the public and should act in a manner so as not to put either themselves or any other person at risk from injury.
- 14.2 Personnel should exercise particular caution when the paddock is busy and during pits and track walkabouts.

#### 15. Incident Reporting

15.1 All accidents where any person sustains injury, or where damage to property occurs, must be reported immediately to an official or a member of the venue management.

#### 16. Temporary Structures

- 16.1 All temporary structures must be constructed as per manufacturer's instructions, adhering to safe method statements, risk assessments and safe working practices, by competent, well trained personnel only.
- 16.2 Structural plans and weight loading calculations must be known and adhered to during build and breakdown activities.
- 16.3 Emergency procedures to be devised and staff trained on them eg. how and when to close a structure down safely in high winds.
- 16.4 Competent supervisor to sign-off the structure before it is used by members of the public or MSV staff.

# 17. Track Regulations and Governing Bodies Regulations

17.1 Participants and Competitors are reminded of their obligations to comply with the requirements of the appropriate Track Regulations or Governing Body's regulations at all times. These Guidance Notes should be read.